

ABE 007 Articulator and the Shilla System

ABE007 Articulator



Esthetic Face-bow










Shilla I The Median Sagittal Plane Analyzer

Shilla II Diagnosis and Establishing of the Occlusal Plane

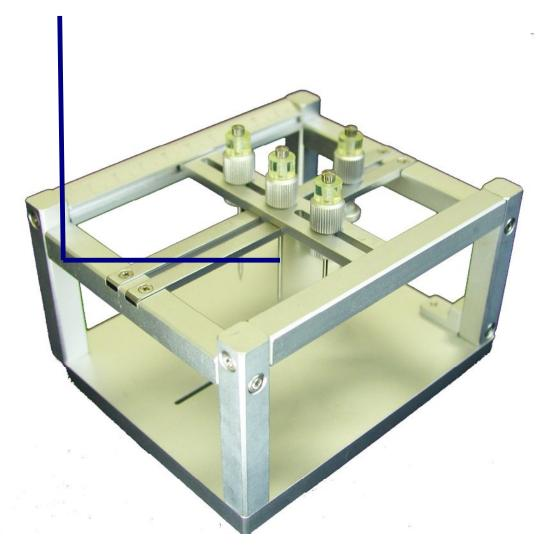
Shilla Ⅲ Diagnosis and Establishing of the Occlusal Plane

ABE007 Articulator with Powerful magnet plates and Adapter Screws

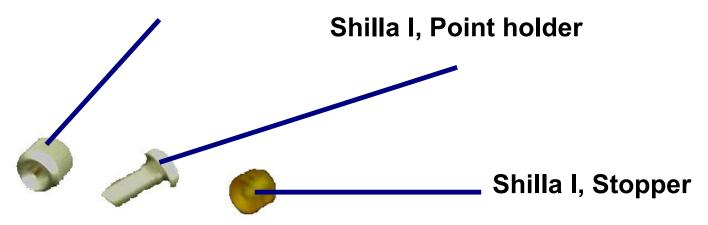


Shilla I The Median Sagittal Plane Analyzer

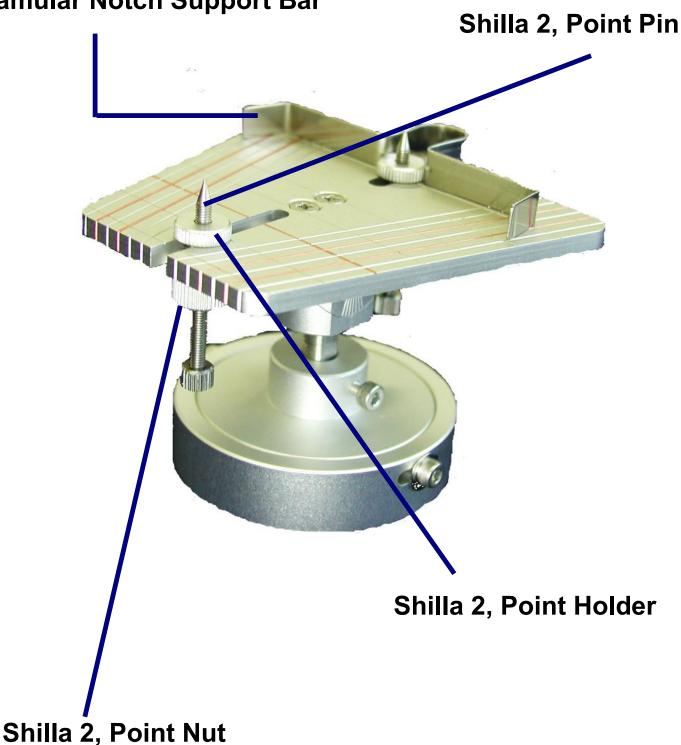
Shilla I, Point Pin



Shilla I, Point nut

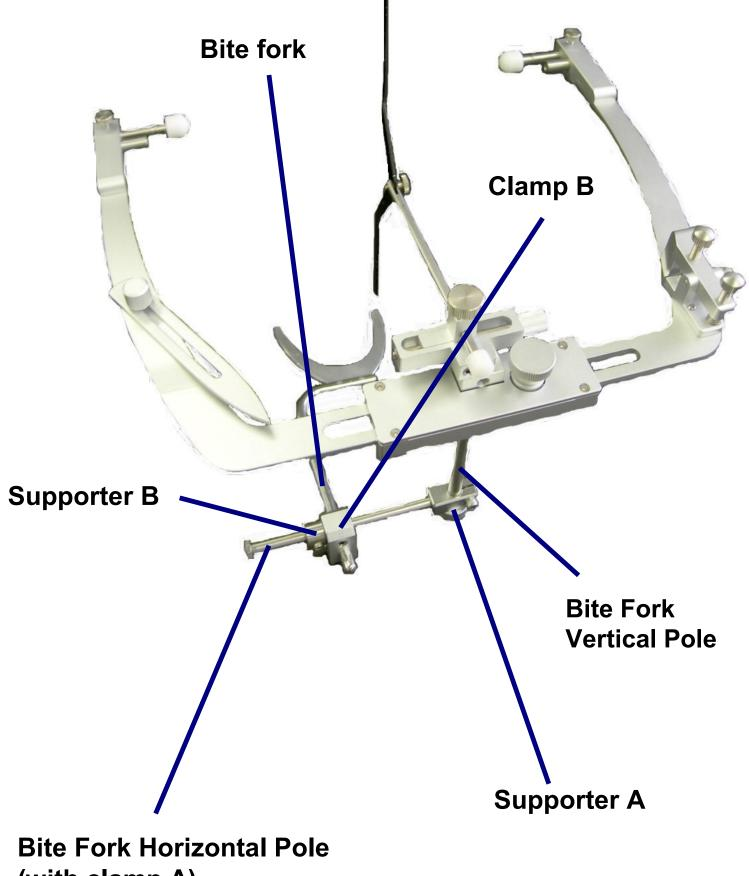


Shilla *I* Diagnosis and Establishing of the Occlusal Plane




Hamular Notch Support Bar

ABE Esthetic Face-bow



(with clamp A)

Shilla *II* Diagnosis and Establishing of the Occlusal Plane



Replacement Jig



Hermans Co., Ltd.

Wakabanishi Bldg. 4F, 1-10-10 Ebisunishi, Shibuya-ku, Tokyo 150-0021 Japan TEL:+81-3-3770-0863 FAX:81-3-3770-3569